





SUPPLEMENTARY MANUAL


for GPX-UO1



REMOVE THE FAIRINGS FROM RIGHT SIDE. REMOVE THE RELAY HOLDER.







CONNECT GPX GREEN WIRE TO GRAY WIRE OF CRANKSHAFT POSITION SENSOR CONNECTOR. (BLACK, 2-POLE CONNECTOR AT RIGHT SIDE)









CONNECT GPX RED WIRE TO BROWN WIRE AT THE WIRE DISTRIBUTOR CONNECTOR. (BLACK CONNECTOR AT RIGHT SIDE NEAR MAIN RELAY)

CONNECT GPX BLACK WIRE TO NEGATIVE SIDE OF BATTERY.